



MASW-008177 V1

SPST High Isolation CATV Switch 5 – 1000 MHz

Features

- 75 Ohm Impedance
- Positive Voltage Control (0 / +5 V)
- Input Terminated (Off State)
- Low Insertion Loss: 0.62 dB at 870 MHz
- High Isolation: 54 dB at 870 MHz
- 0.5 micron GaAs PHEMT Process
- Lead-Free 3 mm 12-Lead PQFN Package
- 100% Matte Tin Plating over Copper
- Halogen-Free "Green" Mold Compound
- 260°C Reflow Compatible
- RoHS* Compliant Version of MASWSS0067

Description

M/A-COM's MASW-008177 is a GaAs PHEMT MMIC single pole single throw (SPST) switch in a low cost 3 mm 12-lead PQFN package. The MASW-008177 is ideally suited for applications where low control voltage, low insertion loss, high isolation, small size and low cost are required. Typical applications are to replace mechanical relays in CATV systems. This part can be used in all 75 ohm systems operating up to 1.0 GHz.

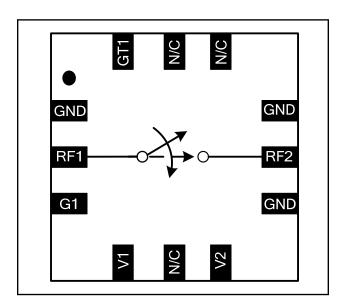
The MASW-008177 is fabricated using a 0.5 micron gate length GaAs PHEMT process. The process features full passivation for performance and reliability.

Ordering Information ¹

Part Number	Package
MASW-008177-000000	Bulk Packaging
MASW-008177-TR1000	1000 piece reel
MASW-008177-TR3000	3000 piece reel
MASW-008177-001SMB	5-1000 MHz Configuration, Sample Board

1. Reference Application Note M513 for reel size information.

Functional Schematic



Pin Configuration²

Pin No.	Pin Name	Description	
1	GND	Ground	
2	RF1	RF In	
3	G1	RF Ground	
4	V1	Control 1	
5	N/C	No Connection	
6	V2	Control 2	
7	GND	Ground	
8	RF2	RF Out	
9	GND	Ground	
10	N/C	No Connection	
11	N/C	No Connection	
12	GT1	RF Ground	

The exposed pad centered on the package bottom must be connected to both RF and DC ground.

^{*} Restrictions on Hazardous Substances, European Union Directive 2002/95/EC.

North America Tel: 800.366.2266 / Fax: 978.366.2266

[•] Europe Tel: 44.1908.574.200 / Fax: 44.1908.574.300

Asia/Pacific Tel: 81.44.844.8296 / Fax: 81.44.844.8298





MASW-008177 V1

SPST High Isolation CATV Switch 5 – 1000 MHz

Electrical Specifications: $T_A = 25$ °C, $V_C = 0V / 5V$, $Z_0 = 75 \Omega^3$

Parameter	Test Conditions	Units	Min.	Тур.	Max.
Insertion Loss	5 - 50 MHz 50 - 1000 MHz	dB dB	_	0.45 0.65	0.9
Isolation	5 - 50 MHz 50 - 1000 MHz	dB dB	— 50	70 53	_
Return Loss (On)	5 – 50 MHz 50 – 1000 MHz	dB dB		30 16	_
Return Loss (Off) (RF1 only)	5 – 50 MHz 50 – 1000 MHz	dB dB	_	30 18	_
IP3	Two Tone, +10 dBm / tone, 6 MHz Spacing, > 50 MHz	dBm	_	52	_
Trise, Tfall	10% to 90% RF, 90% to 10% RF	nS	_	20	_
Ton, Toff	50% control to 90% RF, and 50% control to 10% RF	nS	_	40	_
Transients	In Band	mV	_	30	_
Control Current	Vc = 5V	μA	1	10	25

^{3.} External DC blocking capacitors are required on all RF ports.

Absolute Maximum Ratings 4,5

Parameter	Absolute Maximum
Input Power (5 - 1000 MHz, 2.5V Control)	+32 dBm
Operating Voltage	+8.5 volts
Operating Temperature	-40 °C to +85 °C
Storage Temperature	-65 °C to +150 °C

^{4.} Exceeding any one or combination of these limits may cause permanent damage to this device.

Truth Table ⁶

V1	V2	RF1—RF2
1	0	On
0	1	Off

6. 0 = 0 V + / -0.2 V; 1 = +2.5 V to +5.0 V.

M/A-COM does not recommend sustained operation near these survivability limits.

[•] Europe Tel: 44.1908.574.200 / Fax: 44.1908.574.300

Asia/Pacific Tel: 81.44.844.8296 / Fax: 81.44.844.8298



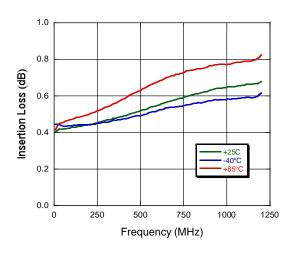


MASW-008177 V1

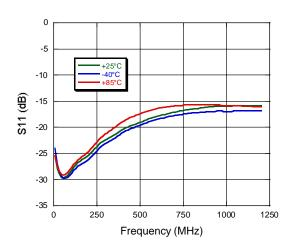
SPST High Isolation CATV Switch 5 – 1000 MHz

Typical Performance Curves

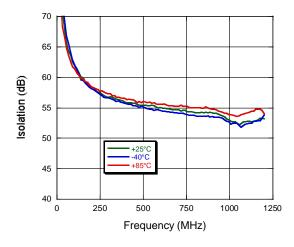
Insertion Loss vs. Frequency over Temperature



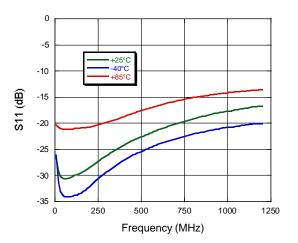
S11 (Switch On) vs. Frequency over Temperature



Isolation vs. Frequency over Temperature



S11 (Switch Off) vs. Frequency over Temperature



[•] Europe Tel: 44.1908.574.200 / Fax: 44.1908.574.300

Asia/Pacific Tel: 81.44.844.8296 / Fax: 81.44.844.8298

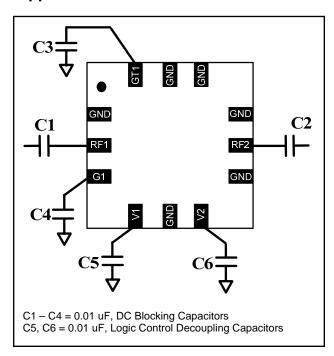




MASW-008177 V1

SPST High Isolation CATV Switch 5 – 1000 MHz

Application Schematic



Qualification

Qualified to M/A-COM Specification Rel 201, Process Flow –2.

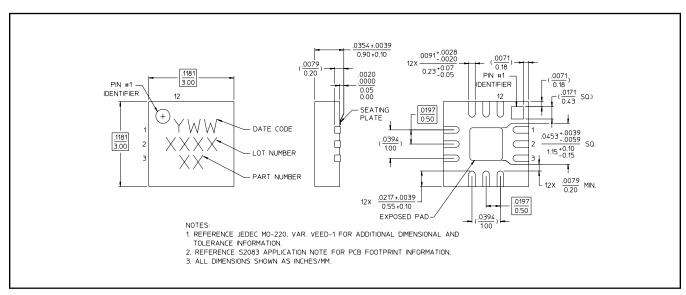
Handling Procedures

Please observe the following precautions to avoid damage:

Static Sensitivity

Gallium arsenide integrated circuits are sensitive to electrostatic discharge (ESD) and can be damaged by static electricity. Use proper ESD control precautions when handling these devices.

Lead-Free 3 mm 12-Lead PQFN[†]



Reference Application Note M538 for lead-free solder reflow recommendations.

Meets JEDEC moisture sensitivity level 1 requirements.

- M/A-COM Inc. and its affiliates reserve the right to make changes to the product(s) or information contained herein without notice. M/A-COM makes no warranty, representation or guarantee regarding the suitability of its products for any particular purpose, nor does M/A-COM assume any liability whatsoever arising out of the use or application of any product(s) or information.
- North America Tel: 800.366.2266 / Fax: 978.366.2266
- Europe Tel: 44.1908.574.200 / Fax: 44.1908.574.300
- Asia/Pacific Tel: 81.44.844.8296 / Fax: 81.44.844.8298